

Approach: park in the lay-by outside Drumau Park or in the cul-de-sac itself and then walk west/uphill along Drummau Road (SA10 6NW). Slot Wall is soon reached in the trees on the right (5 mins). The quarry's main entrance is a few minutes walk further along the road on the right. Do not park road-side by the guarry as this will block Drummau Road for larger vehicles.


Sqiwen/Skewen train station in Neath is 15 minutes walk from Drummau Road.



Turn left as you enter the quarry's main entrance to find the first walls.

- 1. Ugy ugy ugy roy roy [4+, ss] A small and pathetic arête left of the quarry entrance (O.Keynes 28/2/18).
- 2. One of Tim's problems [4] Broken crack line on the sidewall right of the small arête (T.Elliot 28/2/18).
- 3. Boulderers don't jam [6a] The obvious undercut crack through a roof (O.Keynes 28/2/18).
- 4. The dreaded lurgi [HVS 5a) A traditional route. Enter the corner after a tricky start on the right then step right for an exposed finale up the headwall. A direct start up the initial grove is inconsistently harder but offers a standalone problem (M.Davies & O.Keynes 27/8/17).

- 5. A bouquet of barbed wire [E2 5b] Another route, sharing the same starts as the last one. From the corner traverse right beneath the prow to climb up its front (M.Davis 14/1/18).
- 6. Under suspicion [5] Start in the corner then move up rightward beneath a vertical crack. Feels high (O.Keynes 24/3/17)
- .7. Quarry tramps [4+] Climb through the bulge via an obvious crack (O.Kevnes 24/3/17).
- 8. Fly tipped [5+] Climb through the bulge just left of the arête from a lefthand undercut (O.Keynes 24/3/17).



Further right/east are the ruins of a small 13. Blast as bold [6b+] A very good link, brick workhouse with an exquisite slab from the start of 12 to the finish of 14. beside it.

- 9. Hoystyle hiphop [7a+, ss] The small arête is a classic highball (O.Kevnes undercut wall just before the ruin is a 24/3/17). #southsidetour hard problem featuring sharp fingertipslicing holds. Start low on the lip 15. Glyn [6b] Another excellent highball (O.Keynes/G.Percival 2017).
- 10. Hoy! [4] The shortest section on the (O.Keynes 10/3/17). left of the slab beside the ruin has a bad landing (O.Keynes 2/3/17).
- 11. No dumping [4+] The slab right of 10 cool equanimity. Make the first move of finishes beside a small tree and also has Glynn then swing left onto Bold as Love, a bad landing (O.Keynes 24/2/17).
- 12. Blast off! [5+] A fantastic highball (M.Crocker 6/2/20). problem up the main section of slab immediately beside the ruin, starting Continue east along the crag to reach a from a 'plinth' (O.Keynes 2/3/17).

- 14. Bold as love [6b+] The undercut
- up the wall right of the arête (keeping out of the corner), with a spicy finish
- 16. Xaxis [6a] A gorgeous traverse needing either roving-mat entourage or continuing to tiptoe left along foot-edges across Blast Off all the way to Hoy

higher (10m) wall and a trio of microroutes on rock that doesn't look great.



- 17. Jenga wall [E3 5c] The middle of the wall has some good protection (G.Percival 7/6/17).
- 18. Spookey/hollow [HS 4b] Direct up the wall underneath the large tree, finishing rightwards (M.Davies 30/8/17).
- 19. Rock mover [VS 4c] A dirty climb up the right side of the wall. Not particularly recommended (G.Percival 7/6/17)



Further east again is another vertical wall. There is potential for more climbing 22. Rooftown direct [6a/e3 5c] A harder from above at last visit.

- large tree root (O.Keynes 18/9/17).
- shallow scooped feature. Trend left at (O.Keynes 26/5/17). the top to reach the root (O.Keynes 18/9/17).


aesthetic square-cut roof.



- 21. Rooftown vol.2 [5/e2 5b)] Start underneath the roof but escape leftwards, missing out its better challenges (O.Keynes 26/8/17).
- here although the left side had been variant through the roof. Start as for buried beneath cuttings thrown down Rooftown(s) but head straight up through the roof (O.Keynes 26/8/17).
- 19. Root finder [6a] A good highball up 23. Rooftown [5+/e2 5b] The original is the vertical wall direct to an obvious a great highball with a good landing. Start underneath the roof then trend right through this to reach a juggy rail. 20. Ivy ivy [5+] Just right of the root Now traverse back left to the undercut following positive holds through a arête and finish in an exciting position
- 24. Steve 4 Lyn [5/hvs 5b] The undercut crack right of Rooftown, Climb into, and Just past this wall is an obvious then out from, the niche. Feels high but the landing is good (O.Keynes 6/9/17).


- cam slot. Finish by traversing left into (R.Stanfield & O.Keynes 18/9/17). the top of the original (M.Davies & R.Stanfield 18/9/17).
- 30. Shrew killer [6a] The centre of the 30/8/17). wall beside the short arête has a long move at the top (G.Percival 26/5/17).
- 31. Sorry for the shrews (lefthand) [6a, unprotected [7m] square-cut arête. ss] Sit-start the arête then take the Lovely moves in a good position finger-rail right into the original problem (M.Davies 30/8/17). (G.Percival 26/5/17).
- 32. Sorry for the shrews [5, ss] The interesting micro-route has a hard small wall around the corner is a good bouldery start up to the crack then a problem, with a low start on small holds considerably easier finish (G.Percival (O.Keynes 26/5/17).
- 33. E15 [5] Start low to climb the isolated pillar of rock (P.Derrett 13/8/17).

- 29. Whatever [VS 4c] The right side of 25. It's not what we're used to [Xs 4a] Ivy league wall has big holds and a good A horrible climb up the muddy gully
 - 26. Eye do voodoo [S 4a] Groove left of the arête, with a chossy finish (M.Davies
 - 27. Antifa arete [f4/hvs 4c] Make big reaches on good holds up the
 - 28. Ivy league wall [E1 5c] This 26/5/17).



Continue east to reach an area dominated by the presence of a large and attractive slab of good rock.

- 34. However you vote the government wins [6a] Left side of the rounded arete, starting at its base then heading up and left via a slopey scoop (*O.Keynes* 7/6/17).
- 35. **Champagne campaign** [e1 5b] The highball right side of the blunted undercut arête beside the big slab is a good climb (*O.Keynes 7/6/17*).
- 36. **Policies of power** [e2 5c] The centre of the big slab is an intimidating and excellent highball/solo (*O.Keynes* 7/6/17).
- 37. **Nothing untoward** [vs 5a] Climb the gully on the right of the slab until reaching a break-line, then traverse this to finish up left as for *Policies of power* (*M.Davies 30/8/17*).
- 38. **Sunday bumbles** [3+, ss] The small juggy wall before *Dehydration scoop* (*O.Keynes 13/8/17*).
- 39. **Arêtes R Us** [3/diff, 7m] The easy angled arête is very pleasant (*M.Davies* 30/8/17).
- 40. **The Aa** [4] The rounded arête just left of *Dehydration scoop* (*P.Derrett* 13/8/17).
- 41. **Dehydration scoop** [e1 5c] Essentially an unprotected boulder problem through the scooped wall on a detached free-standing section of rock. An easy start quickly leads into a tricky finish (O.Keynes 18/6/17).



- 42. **Twilight arête** [6a] The high rounded arête right of the scoop is an excellent problem but with a high crux and bad landing (O.Keynes 18/8/17).
- 43. **The watering** [5+] The short wall right of *Twilight arête* has an obvious pocket and a bad landing (*O.Keynes* 18/6/17).
- 44. **Scrumpy jack crack** [vs 4c] The wide crack is well protected. Go right at the bulge (*M.Davies 27/8/17*).
- 45. **Scrumpy jack slab** [vs 4c] (*M.Davies* 27/8/17).

- 46. **One move wonderboy** [4+] The wall between the crack (on left) and right arête (O.Keynes 18/6/17).
- 47. **One hot day** [6a] The overhang left of the pod feature requires a dynamic approach (*O.Keynes 18/6/17*).
- 48. **No means no** [5+] The pod feature looks deceptively easy to conquer. A unique problem (*M.Davies* 27/8/17).
- 49. **To grigri or not to grigri** [5+] The overhang right of the pod feature from a low start (*O.Keynes 18/6/17*).
- 50. **San Peregrino** [4+] A dirty and broken crack-line rising rightwards from a low start (*O.Keynes 18/6/17*).
- 51. **Tim's climb one** [3] The wall at the top right of the earthy slope offers an easy way up (*T.Elliot 18/6/17*)
- 52. **Tim's climb two** [4] Starting at the very bottom of the wall beside the step climb up and leftwards to take in the full height of the wall (*T.Elliot 18/6/17*).
- 53. I lava you [6a+] The bulge right of Tim's 2 (P.Derrett 13/8/17).
- 54. **Mysterious noises** [5] Slab and roof without using corner (O.Keynes 13/8/17).

The most easterly end of the quarry is boundaried by a very aesthetic vertical wall.

- 55. **Dick arête** [v diff] The arête left of slot wall (M.Davies 27/8/17).
- 56. **Crimp town** [e2 5b] The left side of the wall is hardest low down (*G.Percival* 26/5/17).
- 57. **Slot wall** [e3 6a] The wall via slots, starting below the small overhang. A wire at 1/2 height can protect this very good micro-route (*G.Percival 26/5/17*).



58. **Slot machine** [vs 4c] The obvious wide crack is another very good microroute/solo (*O.Keynes 26/8/17*).



