# - Stout Point -

# LLANTWIT MAJOR

"Llantwit Majors's answer to Flatanger. I feel like I'm in Kalymnos"

- Cailean Harker

"The best sport crag East of Witches Point"

- Si Rawlinson

"The finest crag discovery during a pandemic via a paddle board"

- Rob Lamey

"It's not for the nervous, but I'll definitely come back. Maybe"

- Eugene T-J



Stout Dugout - 7c+

### Access

Park close to the entrance to Rosedew Farm or on Mill Lay Lane.

### **Tidal Notes**

Access around into the crag is generally cut off around 3 hours after low tide giving a 6hr window. Absell stakes above the crag can extend your climbing window by at least 1hr.It is possible to climb throughout the tide during neap tides. Any swell may cut off access earlier.

## **Conditions**

Best after dry periods of weather and low humidity helps.








Lovely views on the walk in

#HILTI

Always measure your dome before buying a helmet online




Si shaking out before the top sustained crux section


# The Goods







Crux at the top is a theme here...



Chris Shepherd taking it easy before doing battle



How big does this jug need to be!?

Abundance of fossils

Thanks to O'Donovans hardware store

Big moves between good holds (generally)

Moooooo-ve ON!





